

DC13 084A. 294 kW (400 hp)

EU Stage IV, US Tier 4f



The industrial engines from Scania are based on a robust design with a strength optimised cylinder block containing wet cylinder liners that can easily be exchanged. Individual cylinder heads with 4 valves per cylinder promotes repairability and fuel economy.

The engine is equipped with a Scania developed Engine Management System, EMS, in order to ensure the control of all aspects related to engine performance. The injection system is Scania's XPI (Extra High Pressure Injection), a common rail system that in combination with SCR (Selective Catalytic Reduction) and EGR (Exhaust Gas Recirculation) gives low exhaust emissions with good fuel economy and a high torque. The engine can be fitted with many accessories such as air cleaners, silencers, PTOs and flywheels in order to suit a variety of installations.

		Engine speed (rpm)			
	Rating	1200	1500	1800	2100
Gross power (kW)	ICFN	271	294	294	294
Gross power (hp, metric)	ICFN	369	400	400	400
Gross torque (Nm)	ICFN	2157	1872	1560	1337
Spec fuel consumption. Full load (g/kWh)		194	195	200	213
Spec fuel consumption. 3/4 load (g/kWh)		197	197	202	215
Spec fuel consumption. 1/2 load (g/kWh)		200	205	216	230
Reductant consumption. Full load (g/kWh)		16	9	9	13

ICFN – Continuous service: Rated output available 1/1 h. Unlimited h/year service time at a load factor of 100%.

Note!

The fuel consumption values are valid when the engine uses fully warm after treatment system and in warm conditions. Fuel efficiency will be reduced during warm up and with colder ambient temperature, escpecially in combination with un-efficient thermal insulation of after treatment system.

Standard equipment

- Scania Engine Management System, EMS
- Extra high pressure fuel injection system, XPI
- Turbocharger (VGT)
- Fuel filter and extra pre-filter with water separator
- Fuel heater
- Oil filter, full flow
- Centrifugal oil cleaner
- Oil cooler, integrated in block
- Oil filler, in valve cover
- Deep front oil sump
- Oil dipstick, in block
- Magnetic drain plug for oil draining
- Starter, 1-pole 6.0 kW
- Alternator, 1-pole 100A
- Flywheel, for use with friction clutch
- Silumin flywheel housing, SAE 1 flange
- Front-mounted engine brackets
- SCR system
- EGR system
- Open crankcase ventilation Operator's manual

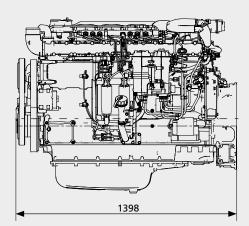
Optional equipment

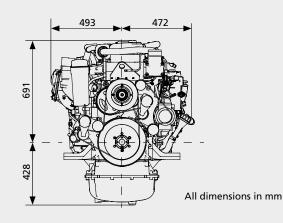
- Cooling packagePuller and pusher fans
- Fan ring with sealing
- Hydraulic pump
- Air compressor
- All compressor
 AC compressor
- AC COMPLESSO
- Side-mounted PTO
- Front-mounted PTOExhaust connections
- Electrical base system
- Control and instrument and
- Control and instrument panelsAccelerator position sensor
- Engine heater
- Flywheels: SAE11.5", SAE14", DANA15/16", ZF WG260
- Stiff rubber engine suspension
- Air cleaner
- Closed crankcase ventilation
- Studs in flywheel housing
- External thermostat for extra oil cooler
- Low coolant level reaction
- Variable idle speed setting
- Low oil sump
- Oil level sensor

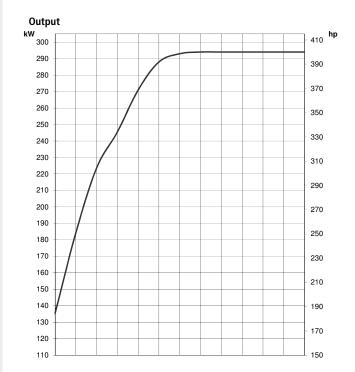
DC13 084A. 294 kW (400 hp) EU Stage IV, US Tier 4f

Engine description

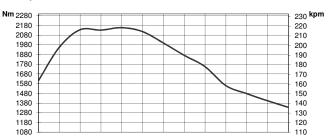
No of cylinders	6 in-line
Working principle	4-stroke
Firing order	1 - 5 - 3 - 6 - 2 - 4
Displacement	12.7 litres
Bore x stroke	130 x 160 mm
Compression ratio	17.3:1
Weight	1075 kg (excl oil and coolant)
Piston speed at 1500 rpm	8.0 m/s
Piston speed at 1800 rpm	9.6 m/s
Camshaft	High position alloy steel
Pistons	Steel pistons
Connection rods	I-section press forgings of alloy steel
Crankshaft	Alloy steel with hardened
	and polished bearing surfaces
Oil capacity	34-45 dm ³
Electrical system	1-pole 24V



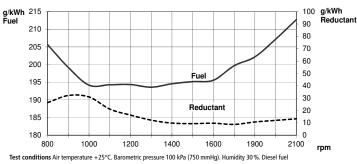




Torque



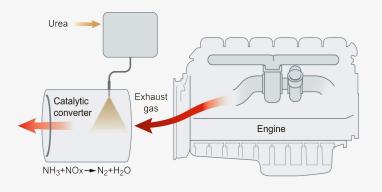
Spec fuel and reductant consumption



acc. to ECE R 24 Annex 6. Density of fuel 0.840 kg/dm³. Viscosity of fuel 3.0 cSt at 40°C. Energy value 42700 kJ/kg. **Power test code** ISO 3046. Power and fuel values +/-3%.

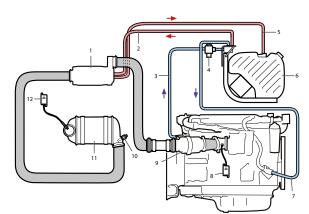


SE 151 87 Södertälje, Sweden Telephone +46 8 553 810 00 Telefax +46 8 553 829 93 www.scania.com engines@scania.com SCR system EU Stage IV, US Tier 4f



The principle for Scania SCR system

Mechanical system

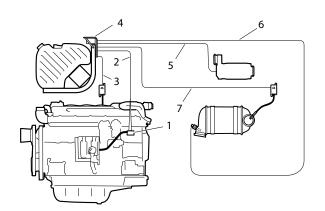


		Standard	Optional
1	Evaporator module	✓	-
2	Reductant pressure line	2.5 m	4 m, 5 m, 6.5 m
3	Coolant hose for tank and pump heating	-	-
4	Coolant valve	~	-
5	Reductant fluid return line	2.5 m	4 m, 5 m, 6.5 m
6	Reductant tank	38 I	45 l, 60 l, 63 l, 70 l
7	Coolant hose, return from tank and pump heating	-	-
8	NOx sensor with control unit	✓	-
9	Oxidation catalytic converter ¹⁾	Engine-mounted	Separately
10	Temperature sensor	✓	-
11	SCR catalyst	✓	-
12	NO _x sensor with control unit	✓	-

SCR (Selective Catalytic Reduction) technology is used on Scania's engines for EU Stage IV and US Tier 4f to reduce the NO_x content in the exhaust gases. A chemical process is started by injecting reductant, an urea and water mixture, into the exhaust gas stream. During injection the water evaporates and the urea breaks down to form ammonia. The ammonia then reacts with the nitrogen gases in the catalytic converter and forms harmless products such as nitrogen gas and water. Through the use of SCR the exhaust gases are purged of poisonous levels of NO_x in the best possible way. Scania is making use of a system that is carefully developed and tested in our own laboratory.

The reductant tank is available in different sizes and is heated by the engine's cooling system in order to avoid freezing of the urea solution; urea freezes at -11°C. The tank and a pump module are delivered as a unit which is fitted to brackets for an easy installation. The Scania system contains all mechanical and electrical parts needed except from the exhaust piping which is to be adapted according to the customers installation.

Electric system



	Standard	Optional
1 Customer interface, SCR system	\checkmark	-
2 between engine and SCR control unit	3 m	4.5 m, 6 m
3 NO _x sensor electrical cable	3 m	4.5 m, 6 m
4 Electrical interface, SCR system	\checkmark	-
5 Reductant doser electrical cable	3 m	4.5 m, 6 m
6 Temperature sensor electrical cable	3 m	4.5 m, 6 m, 9 m
7 NO _x sensor electrical cable	3 m	4.5 m, 6 m, 9 m

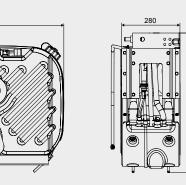
1) Not DC13 085A or DC16.

This specification may be revised without notice.

SCR system EU Stage IV, US Tier 4f

720

Reductant tank - 38 litres Total volume: 50 litres Filling volume: 38 litres

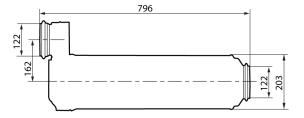


Other available sizes: 45 litres (total volume 62 litres) 60 litres (total volume 75 litres 63 litres (total volume 80 litres) 70 litres (total volume 88 litres)

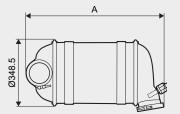
Evaporator module (DC9 and DC13)



Evaporator module (DC16)

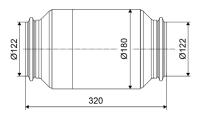


SCR catalyst



Engine	Dimensions A (mm)
DC09 (202 kW - 257 kW)	786
DC09 (276 kW - 294 kW)	900
DC13 (257 kW - 331 kW)	900
DC13 (368 kW - 405 kW)	970
DC16	970

Oxidation catalytic converter (not DC13 085A or DC16)





SE 151 87 Södertälje, Sweden Telephone +46 8 553 810 00 Telefax +46 8 553 829 93 www.scania.com engines@scania.com